Noise and Bandwidth in Operational Amplifiers for Conventional TIAs used in Visible Light Communication

https://doi.org/10.3991/ijes.v6i2.8171

Syifaul Fuada(\boxtimes), Trio Adiono Institut Teknologi Bandung, Indonesia syifaulfuada@pme.itb.ac.id

Abstract—Transimpedance amplifiers play an essential role in the physical layer of visible light communication systems. They are applied in the first stage of a visible light communication receiver. This short paper is a follow-up from a previous study about the bandwidth and noise of Op-Amp based transimpedance amplifier as used in visible light communication systems through two approaches: calculation and simulation. The results of both calculation and simulation are then compared through several scenarios. In this study, the Orozco approach is used as a fundamental reference in calculating the transimpedance amplifier's bandwidth and noise. Whereas for simulation, we used TINATM-SPICE®.

Keywords-Bandwidth, Noise, Op-Amp, Transimpedance amplifier, VLC

1 Introduction

There has been a rapid increase in the number of scientific documents (papers, dissertations, thesis, patents, etc.) of the visible light communication (VLC) topic around the globe. This is mainly because of the growing interest in this research area over the last decade [1]. The VLC research topic itself can be divided into several focuses such as the following points which we conducted at the University Center of Excellence on Microelectronics, Institut Teknologi Bandung, Indonesia.

- Modulation development for VLC system: Using PWM [2-5], PPM [6], BPSK [7-8], QPSK [9], QAM [10], etc.
- Analog signal processing (ASP): Circuit design [11-13], analog filter [14-15], AGC [16-17], LED driver [18-22], high-bandwidth TIA [23], etc.
- Noise investigation in VLC system: Internal noise [24-26] & external noise [27];
- DSP focus: Prototyping of DSP [28], Viterbi encoder [29-30], VLC based SoC [31-33], etc.;
- Modeling and Simulation [34];
- Selecting components methodology for a low cost custom-build VLC system [35-37];
- The applications: Medical concerned [38-39], multimedia transmission [40-43], Li-Fi [44], for education [1], etc.

- Security in VLC [45]; and
- Others [46-50].

When designing a high-speed or low-speed VLC system for many applications employing commercially available electronics components (low-cost custom- built VLC), we must consider several problems. One of them is a noise that comes from the external source (such as background light or an optical interference noise) as well as an internal factor generated by electronic circuits.

In this paper, we will discuss the third topic, VLC noise, specially sourced from an internal factor such as Transimpedance amplifier (TIA) noise. The motivation of this study is to continue our previous work [26] wherein, only a mathematical approach was used for investigating the integrated circuit (IC) with higher and lower amounts of current density (In) and voltage noise density (en) to the various types of TIA's noise. In case [26], we use IC Op-Amp OPA656 and AD8011AN, then we compare the voltage noises (NV), current noises (NC), feedback resistor noises (NRF) and total noises (NTot.) among others.

The result of [26] is ideal with the values of noise densities being within the Op-Amp which highly influence the higher noise levels in the optical wireless communication (OWC) receiver system, especially the VLC. Thus, we were very eager to extend our previous work [26] by utilizing a simulator tool (TINATM-SPICE® software) and compare the results of a simulation-based system to a mathematical calculation-based one for noise analysis purposes. In this extended study, we employed an IC OPA656 as the primary material and OPA620KP to substitute the AD8011AN, due to the TINATM-SPICE®, only to accommodate the Op-Amps model from Texas Instruments.

Different with [26] that analyzed NV, NC, NRF, and NTot to the Gain Bandwidth Product (GBW), this study will investigate the GBW against cut-off frequency (f-3dB) & f-3dB against NTot in the calculation approach only. Then we will compare the GBW to the NTot in calculation and simulation as well.

2 Methodology

2.1 TIA Model

Following the reference of [26], we still use a conventional TIA circuit with photovoltaic configuration which is a zero bias operation [51]. The circuit itself consists of a single Op-Amp, Rf, feedback capacitor (Cf), and single photodiode. To simulate the bandwidth and noise present in the TIA circuit, firstly, the TIA must be modeled as illustrated in Fig. 1. The Op-Amp has an intrinsic capacitance, namely input capacitor (Cin) as commonly mentioned in its datasheet, while the internal capacitance of the photodiode can be called as photodiode's shunt capacitance (Csh), which is also known as a junction capacitor (Cj).

According to an article of [52], the TIA circuit in the OWC receiver has three noises: NV, NC, and NRF, all of them can be combined as NTot by the root-sum-square (RSS) approach.

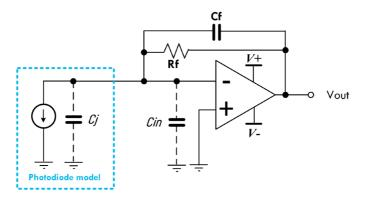


Fig. 1. TIA model, the figure is reproduced version from the original article at [26], [53]

2.2 Mathematical Calculation

The manual calculation must be done before performing a measurement using a simulator. In [54] the formula derivation of the TIA photo receiver model's ability to analyze the internal noises in detail is exemplified. We used the approach from [52] to calculate the value of f-3dB and total noise in order to match our previous work [26]. The total noise can be calculated by 'RSS calculation' of three types of noises as elaborated in Eq. 1, while to obtain TIA's bandwidth can be solved by Eq. 2.

$$N_{\text{Total}} = \sqrt{N_{\text{Resistor-feedback}}^2 + N_{\text{current}}^2 + N_{\text{voltage}}^2}$$
(1)

$$f_{-3dB} = \sqrt{\frac{f_{GBP}}{2\pi * R_f * (C_{in} + C_j)}}$$
(2)

Where,

$$N_{\text{Resistor-feedback}} = \sqrt{4kT * ENBW * Rf}$$

$$N_{current} = I_n * R_f * \sqrt{ENBW}$$
$$ENBW = f_{.3db} * \frac{\pi}{2}$$

$$N_{\text{Voltage}} = e_n \left(\frac{C_{\text{in}} + C_{\text{j}} + C_{\text{f}}}{C_{\text{f}}} \right) * \sqrt{\frac{\pi}{2} * \left(\frac{C_{\text{f}}}{C_{\text{in}} + C_{\text{j}} + C_{\text{f}}} \right) * f_{\text{GBW}}}$$

$$C_{f} = \sqrt{\frac{C_{J} + C_{in}}{2\pi * R_{f} * fGBW}}$$

Note that,ENBW: f_{GBW} : f_{GBW} :Frequency of gain bandwidth product [Hz]T:T:k:Boltzmann's constant = $1.38 \times 10-23$ [J/K]

2.3 Noise and Bandwidth Simulation

As stated in the introduction, we employed two Op-Amps IC for this study, OPA620KP and OPA656, because each has a significant difference in noise density value as shown in Table 1. Fig. 2 depicts the configuration in a simulator tool where it was used for an overall investigations objective. Similar to [26], we employed a photodiode that has 3.4 pF of Cj and Rf = 8 k Ω .

Table 1. Parameters of the Op-Amp used

Op-Amp	Cj	Cin	Voltage gain (dB)	GBP (MHz)	en (nV/√HZ)	In (fA/√HZ)
OPA656	3.4 pF	3.5 pF	65	230	7	1.3
OPA620KP	3.4 pF	1	60	200	2.3	2300

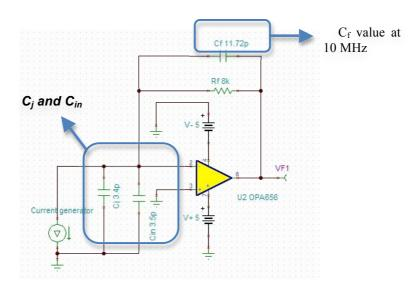
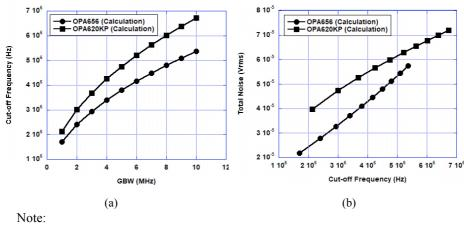


Fig. 2. TIA circuit in TINATM-SPICE® in OPA656 simulation case

3 Results

Fig. 3(a) shows the graph of the GBW (1 – 10 MHz) to the f-3dB in calculation approach, the bandwidth OPA620KP is higher than OPA656 because its Cin and e_n are less than OPA620KP. Fig. 3(b) depicts the graph of the f-3dB to the N_{tot} that is also in calculation approach because it is difficult to simulate in TINATM-SPICE®. The OPA656 has lower N_{tot} compared to OPA620KP. Based on the two graphs, it can be assumed early that the higher the GBW, the higher the N_{tot} , or vice versa.

To verify the assumption (hypothesis), we specialize the comparison of GBW against N_{tot} . For this investigation, the simulator tool was included. It can be seen in Fig. 4 that the hypothesis is proven correct. However, the simulation results look lower than calculation both for OPA620KP and OPA656, possibly due to the fact that approach parameters in TINATM-SPICE® are not same as the approach of [54] in which the reference [54] is only for Analog Devices Inc model. For gaining the optimum results of the noise and bandwidth simulation, it is recommended to use software from Analog Devices instead of TINATM-SPICE®.



 f_{-3dB} is calculated using Eq. 2 N_{tot} is calculated using Eq. 1

Fig. 3. Comparison results of OPA620KP to OPA656 for different parameter: (a) GBW against f-3dB; (b) f-3dB against NTot

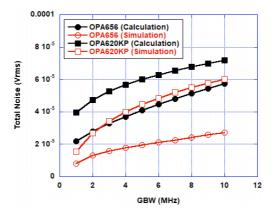


Fig. 4. Comparison results using mathematical calculation and simulation approach to investigate the GBW against NTot of the two Op-Amps

4 Conclusion

The TIA's bandwidth and its noise are investigated in this paper by using the calculation approach from *Orozco's* model [58] and simulator (TINATM-SPICE® from Texas Instruments). Although there is a difference between the results of simulation and calculation, the range of its variation is not too high because in units of μV (means is still intolerable). The N_{Tot} is lower than OPA656, though the OPA620 has a more significant I_n value than OPA656. In all, it can be concluded that the higher C_{in} and en, the larger is the bandwidth and higher will be the noise.

5 Acknowledgment

We would like to thank the administrators of 'University Center of Excellence on Microelectronics ITB' for their support and funding of this work.

6 References

- S. Fuada and T. Adiono, "Visible Light Communication Kits for Education," J. of Education and Training, Vol. 5(2), pp. 39-49, 2018.DOI: <u>https://doi.org/10.5296/jet.v5i2.12578</u>
- [2] T. Adiono, A. Pradana, and S. Fuada "Rancang Bangun Sistem Komunikasi Cahaya Tampak dengan Modulasi 2-PWM berbasis Mikrokontroller," *Unpublished*.
- [3] A. Pradana, S. Fuada, and T. Adiono, "Desain dan Implementasi Sistem Visible Light Communication berbasis Pulse Width Modulation," Unpublished.
- [4] T. Adiono, S. Fuada, and A. Pradana, "Desain dan Realisasi Sistem Komunikasi Cahaya Tampak untuk *Streaming* Teks berbasis PWM," *J. Setrum*, Vol. 6(2), pp. 270-279, December, 2017.

- [5] A. Pradana, N. Ahmadi, and T. Adiono, "Design and implementation of visible light communication system using pulse width modulation," *Proc. of ICEEI*, pp. 25-30, 2015. DOI: https://doi.org/10.1109/ICEEI.2015.7352464
- [6] A. Pradana, et al., "VLC physical layer design based on pulse position modulation (PPM) for stable illumination," *Proc. of ISPACS*, pp. 368-373, 2015. DOI: https://doi.org/10.1109/ISPACS.2015.7432798
- [7] T. Adiono, A. Pradana, S. Fuada, and Y. Aska, "Desain dan Implementasi Real-time Visible Light Communication Systems berbasis BPSK," Unpublished.
- [8] T. Adiono, A. Pradana, and S. Fuada, "A Low-complexity of VLC System using BPSK," *Int. J. of Recent Contributions from Engineering, Science and IT* (iJES), Vol. 6(1), 2018.
- [9] T. Adiono, A. Pradana, and S. Fuada, "Visible Light Communications System using Quadrature Phase-Shift Keying," Unpublished.
- [10] T. Adiono, A. Pradana, and S. Fuada, "A Low-Cost Hardware Implementation for QAM-16 Visible Light Communications," Unpublished.
- [11] S. Fuada, "Design and Implementation of Analog Front-End Transceiver Module for Visible Light Communication System," M.T. thesis, Dept. Elect. Eng., School of Electrical Engineering and Informatics, Institut Teknologi Bandung, Bandung, Indonesia, 2017.
- [12] S. Fuada, A.P. Putra, Y. Aska and T. Adiono, "A First Approach to Design Mobility Function and Noise Filter in VLC System Utilizing Low-cost Analog Circuits," *Int. J. of Recent Contributions from Engineering, Science, and IT* (iJES), Vol. 5(2), pp. 14 – 30, 2017. DOI: <u>https://doi.org/10.3991/ijes.v5i2.6700</u>
- [13] T. Adiono, R.F. Armansyah, and S. Fuada, "Design and Implementation of Analog Transceiver Circuit for Patient Monitoring System Based on OWC," *Unpublished*.
- [14] T. Adiono, and S. Fuada, "Optical Interference Noise Filtering over Visible Light Communication System Utilizing Analog High-Pass Filter Circuit," *Proc. of the 2017 Int. Symp. on Nonlinear Theory and Its Applications* (NOLTA), pp. 616-619, December 2017.
- [15] T. Adiono, A. Pradana, R.V.W. Putra, and S. Fuada, "Analog Filters Design in VLC Analog Front-End Receiver for Reducing Indoor Ambient Light Noise," *Proc. of the IEEE Asia Pacific Conf. on Circuit and Systems* (APCCAS), pp. 581-584, October 2016. DOI: https://doi.org/10.1109/APCCAS.2016.7804058
- [16] T. Adiono, S. Fuada, and R.A. Saputro, "Automatic Gain Control Circuit for Mobility Visible Light Communication System using LM13700" Proc. of the IEEE Int. Symposium on Electronics and Smart Devices (ISESD), Yogyakarta, Indonesia, October 2017.
- [17] T. Adiono, A. Pradana, and S. Fuada, "Employing LM13700 as AGC for Mobile Visible Light Communication System," Unpublished.
- [18] T. Adiono, S. Fuada, A.P. Putra, and Y. Aska, "Desain Awal Analog Front-End Optical Transceiver untuk aplikasi Visible Light Communication," J. Nasional Teknik Elektro dan Teknologi Informasi (JNTETI), Vol. 5(4), pp. 319-327, November 2016. DOI: https://doi.org/10.22146/jnteti.v5i4.280
- [19] S. Fuada, T. Adiono, A. P. Putra, and Y. Aska, "A Low-cost Analog Front-End (AFE) Transmitter Designs for OFDM Visible Light Communications," *Proc. of the IEEE Int. Symposium on Electronics and Smart Devices* (ISESD), pp. 371-375, October 2016. DOI: https://doi.org/10.1109/ISESD.2016.7886750
- [20] S. Fuada, T. Adiono, A.P. Putra, Y. Aska, "LED Driver Design for Indoor Lighting and Low-rate Data Transmission Purpose, *Optik-Int. J. for Light and Electron Optics*, Vol. 156, pp. 847-856, 2018, DOI: https://doi.org/10.1016/j.ijleo.2017.11.180
- [21] T. Adiono and S. Fuada, "Prototyping Design of Low Cost Bias-T Circuit based-on Op-Amp for Visible Light Communication," Unpublished.
- [22] T. Adiono and S. Fuada, "Desain dan Implementasi LED Driver Linier untuk Aplikasi Visible Light Communication," Unpublished.

- [23] S. Fuada, A.P. Putra, Y. Aska, and T. Adiono, "Trans-impedance Amplifier (TIA) Design for Visible Light Communication (VLC) using Commercially Available OP-AMP," Proc. of the 3rd Int. Conf. on Information Tech. Computer, and Electrical Engineering (ICITACEE), pp. 31-35, October 2016. DOI: <u>https://doi.org/10.1109/ICITACEE.2016.</u> 7892405
- [24] S. Fuada, T. Adiono, A.P. Putra, and Y. Aska, "Noise Analysis in VLC Optical Link based Discrette OP-AMP Trans-Impedance Amplifier (TIA)," *TELKOMNIKA*, Vol. 15(3), pp. 1012-1021, September 2017. DOI: <u>https://dx.doi.org/10.12928/telkomnika.v15i3.5737</u>
- [25] S. Fuada, A.P. Putra, Y. Aska, and T. Adiono, "Noise Analysis of Transimpedance Amplifier (TIA) in Variety Op Amp for use in Visible Light Communication (VLC) System," *Int. J. of Electrical and Computer Engineering* (IJECE), Vol. 8(1), pp. 159-171, February 2018. DOI: <u>https://doi.org/10.11591/ijece.v8i1.pp159-171</u>
- [26] S. Fuada, T. Adiono, R.V.W. Putra, "Noise and Bandwidth Consideration in Designing Op-Amp Based Transimpedance Amplifier for VLC," Unpublished.
- [27] T. Adiono, and S. Fuada, "Investigation of Optical Interference Noise Characteristics in Visible Light Communication System," *Proc. of the 2017 International Symposium on Nonlinear Theory and Its Applications* (NOLTA), pp. 612-615, December 2017.
- [28] S. Fuada, A.P. Putra, Y. Aska, A. Pradana, E. Setiawan, and T. Adiono, "Implementasi Perangkat Digital Signal Processing untuk Sistem Visible Light Communication," Jurnal Ilmiah Teknik Elektro (JETri), Vol. 1(52), pp. 101-126, Februari 2018.
- [29] T. Adiono, Y. Aska, A.A. Purwita, S. Fuada, and A.P. Putra, "Modeling OFDM system with Viterbi Decoder Based Visible Light Communication" *Proc. of the Int. Conf. on Electronic, Information and Communication* (ICEIC), Phuket, Thailand, January 2017.
- [30] T. Adiono, Y. Aska, S. Fuada, and A.A. Purwita, "Design of an OFDM System for VLC with a Viterbi Decoder," *IEIE Transaction on Smart Processing and Computing* (SPC), Vol. 6(6), pp. 455-465, December 2017. DOI: <u>https://doi.org/10.5573/IEIESPC.2017.6.</u> 6.455
- [31] T. Adiono, S. Fuada, and R.A. Saputro, "Rapid Development of System-on-Chip (SoC) for Network-Enabled Visible Light Communications," *Int. J. of Recent Contributions from Engineering, Science and IT* (iJES), Vol. 6(1), 2018. W.A. Cahyadi, et al., "Patient monitoring using visible light communication uplink data transmission," *Proc. of ISPACS*, pp. 431-434, 2015. DOI: https://doi.org/10.3991/ijes.v6i1.8098
- [32] T. Adiono, R.F. Armansyah, S.S. Nolika, F.D. Ikram, and S. Fuada, "Developing VLC system for patient monitoring application compliant with IEEE 802.15.7," *Unpublished.*
- [33] T. Adiono, R.A. Saputro, M. Luthfi, and S. Fuada, "FPGA Implementation for Real-time File Transfer using Visible Light Communications," *Unpublished*.
- [34] T. Adiono, R.A. Saputro, M. Luthfi, and S. Fuada, "A Real-time Wireless Video Streaming based on VLC Technology using FPGA," Unpublished.
- [35] S. Fuada, and T. Adiono, "Rancang Bangun Layer Fisik Visible Light Communication Pada Sistem Transmisi Audio," J. INFOTEL, Vol. 9(3), pp. 352-360, August 2017. DOI: <u>https://doi.org/10.20895/infotel.v9i3.288</u>
- [36] S. Fuada and T. Adiono, "Short-range Audio Transfer through 3 Watt White LED based on LOS Channels," *Proc. of Int. Conf. on Intelligent Signal Processing and Communication Systems* (ISPACS), pp. 398-403, November 2017. DOI: <u>https://doi.org/10.1109/</u> ISPACS.2017.8266511
- [37] T. Adiono, S. Fuada, R.A. Saputro, and M. Luthfi, "Internet Access over Visible Light," Unpublished.
- [38] S. Fuada, "Kajian Aspek Security pada Jaringan Informasi dan Komunikasi Berbasis Visible Light Communication," J. INFOTEL, Vol. 9(1), pp. 108-121, August 2017. DOI: https://doi.org/10.20895/infotel.v9i1.163

- [39] T. Adiono, et al., "Experimental evaluation for PWM and OFDM based visible light communication," Proc. of ICEECS, 2016.
- [40] T. Adiono and S. Fuada, "Experimental Evaluation for VLC Systems with Different Color Variations of pLED," Unpublished.
- [41] S. Fuada and T. Adiono, "Pengaruh Junction Capactior (Cj) Photodiode terhadap Noise pada TIA untuk Aplikasi Visible Light Communications (VLC)," Unpublished.
- [42] S. Fuada, S, "Studi Awal Rancangan Bidirectional-Multiuser Pada Visible Light Communication Untuk Aplikasi Dalam Ruang (Indoor)," *Jurnal Teknik Informatika*, Vol. 10(1), pp. 27-36. DOI: <u>https://doi.org/10.15408/jti.v10i1.6813</u>
- [43] A. Pradana, "Rancang Bangun Layer Fisik Komunikasi Cahaya Tampak Berbasis DC-OFDM dan PWM," Master Thesis, ITB, Indonesia, 2016.
- [44] Anonymous, "2 MHz Bandwidth PIN Photodiode Preamp with Dark Current Compensation," [Online] Article available at: <u>http://www.analog.com/en/design-center/referencedesigns/hardware-reference-design/circuits-from-the-lab/cn0272.html#rd-overview</u>
- [45] A. P. Putra, S. Fuada, Y. Aska, and T. Adiono, "System-on-Chip Architecture for High-Speed Data Acquisition in Visible Light Communication System," *Proc. of the IEEE Int. Symposium on Electronics and Smart Devices* (ISESD), pp. 63-67, October 2016. DOI: <u>https://doi.org/10.1109/ISESD.2016.7886693</u>
- [46] MAC Layer T. Adiono, S. Fuada, M. Luthfi, and R.A. Saputro, "MAC Layer Design for Network-Enabled Visible Light Communication Systems Compliant with IEEE 802.15.7," *EAI Endorsed Transactions on Energy Web and Information Technology*, Vol.4(14), 2017. DOI: <u>https://doi.org/10.4108/eai.4-10-2017.153163</u>
- [47] S. Fuada, A.P. Putra, and T. Adiono, "Analysis of Received Power Characteristics of Commercial Photodiodes in Indoor LoS Channel Visible Light Communication," *Int. J. of Advanced Computer Science and Applications* (IJACSA), Vol. 8(7), pp. 164-172, July 2017. DOI: https://doi.org/10.14569/IJACSA.2017.080722
- [48] T. Adiono and S. Fuada, "Karakteristik PIN Photodiode HAMAMATSU S1227-66BK untuk Aplikasi Visible Light Communication," Unpublished.
- [49] T. Adiono and S. Fuada, "Karakteristik PIN Photodiode KODENSHI SP-8ML untuk Aplikasi Visible Light Communication," Unpublished.
- [50] T. Adiono, S. Fuada, and S. Harimurti, "Bandwidth Budget Analysis for Visible Light Communication Systems utilizing Commercially Available Components," *Proc. of the 10th Int. Conf. on Electrical and Electronics Engineering* (ELECO), pp. 1375-1380, December 2017.

7 Authors

Syifaul Fuada is affiliated with the IC Design Laboratory, University Center of Excellence on Microelectronics (syifaulfuada@pme.itb.ac.id). Jln. Tamansari No. 126, Gd. PAU Lt. IV, ITB Campus, Bandung city, 40116, Indonesia.

Trio Adiono is affiliated with the IC Design Laboratory, University Center of Excellence on Microelectronics and School of Electrical Engineering and Informatics, Institut Teknologi Bandung (tadiono@stei.itb.ac.id). Jln. Ganesha No. 10, Bandung city, 40132, Indonesia.

Article submitted 26 December 2017. Resubmitted 25 April and 04 July 2018. Final acceptance 05 July 2018. Final version published as submitted by the authors.