A Semantic Approach to Cross-Disciplinary Research Collaboration

http://dx.doi.org/10.3991/ijet.v7iS2.2331

Laurens De Vocht, Davy Van Deursen, Erik Mannens and Rik Van de Walle Ghent University – iMinds, Ghent, Belgium

Abstract—The latest developments in ICT, more specifically Social Media and Web 2.0 tools, facilitate the use of online services in research and education. This is also known as Research 2.0 and Technology Enhanced Learning. Web 2.0 tools are especially useful in cases where experts from different disciplines want to collaborate. We suggest an integrated method that embeds these services in research and learning processes, because it is a laborious task for researchers and learners to check and use all varying types of tools and services. We explain a flexible model that uses state-of-the-art semantic technologies to model both structured and unstructured research data. The research data is extracted from many online resources and Social Media. We implement learning objects as an abstraction of the semantically modeled research data. We propose an environment that improves the scientific research and learning process by allowing researchers to efficiently browse the information and concepts represented as learning objects.

Index terms—Learning Objects, Linked Data, Research 2.0,, Social Media, Technology Enhanced Learning

I. INTRODUCTION

The rapidly changing knowledge society is typical for this age [1]. Web 2.0 tools and Social Media allow sharing of the latest information as soon as it is made available online. Web 2.0 tools such as "Crossref" [2], a citation link network and the official "Document Object Identifier" (DOI) registration service, or "Bibsonomy" [3], a social bookmark and publication sharing system, facilitate reliable disclosure of research data and information. Social Media boost interaction and information exchange. For example: Twitter's 'Mentions' and 'Retweets', Facebook's 'Shares' and 'Likes'. "Research 2.0" depicts using such Web 2.0 tools and principles in scientific research and learning. It is an application field of "Technology Enhanced Learning" (TEL) which covers the entirety of learning and research with use of new media.

Research data and information is usually made available via so-called digital libraries or institutional repositories, indices containing citations and references to articles such as PubMed, Web of Knowledge or search engines like Google Scholar [4]. Metadata has a crucial role in this; it describes the characteristics of the available data. A researcher can find information stored in institutional repositories using metadata. Learning objects (LOs) enable and facilitate the use of research and educational information. Internationally accepted specifications and standards such as IEEE "Learning Object Metadata" (LOM) or ADL "Sharable Content Object Reference Model" (SCORM) make LOs interoperable and reusable for applications and learning environments. The metadata that describes LOs facilitates searching and rendering them accessible. We define LOs as a group of research or educational (meta)data as entities with links to the people involved. The set of entities belonging to each LO are combined based on a central concept.

A. Problem

Learning object repositories are typically lacking a way to find other learning objects via related online resources. Researchers find it complex to navigate between objects and to integrate objects into a coherent environment [5]. Cross-disciplinary collaboration depends on creating an environment that makes collaboration easier by meeting motivational needs and enabling user interactions that lead to a shared vision through the construction of a collective conceptual model [6]. Such an environment requires a lot of (meta)data from several information resources. The entirety of all the different (meta)data available online forms a heterogeneous and unstructured whole. Communities overcome heterogeneity by driving ontologies, annotations and feedback to describe online available resources. DBPedia [7] is a good example, it structures and uniformly describes Wikipedia articles. But it is still a laborious task for users to check all the services one by one as each provides access to a (small) part of the entire available information 'cloud'. Most of the information provided by these services is not linked except perhaps by non-semantic ('meaningless') hyperlinks or references in documents. Universities and research institutes do not guarantee access to all or most of the available research information [8]. On the other hand research data such as those in journal publications is available via the Web.

B. Proposed Solution

We introduce a model to align, transform and present various resources of research information to students, researchers and anyone involved with knowledge intensive tasks and processes. We investigate several methods to interlink different heterogeneous sources to get better information disclosure. We construct the LOs implemented as views (a selection of properties about a resource) on top of the integrated data and information and select the best performing method for each specific purpose. We personalize the view for each researcher by exploiting explicit information such as each researcher's own content or search queries and implicit information such as reviews, ratings, citations, mentions or other (social) features.

II. CROSS DISCIPLINARY COLLABORATION USE CASE

When researchers explore several solutions instead of searching for a specific solution to a specific well defined problem, then they lack knowledge a priori what the solution could look like and all forthcoming results have to be evaluated to which extent they meet a certain research hypothesis. Researchers find rarely a ready to use answer for the hypothesis. Especially in cross-disciplinary research, the background of researchers might not extend to be able to indicate or fully understand a possible solution. Research is increasingly accomplished through collaboration among interdependent groups of disciplinary specialists [9]. We make intelligent use of the 'previous path' already explored by other (more experienced) researchers: especially in crucial cases when looking for the next viable piece of information or when trying to find the solution for a problem that requires 'out-of-the-box' thinking (e.g. when the solution requires background knowledge from a discipline unfamiliar to the researcher). Fig. 1 shows actions for both experienced and new researchers.

Researchers define and select their 'intended' objective, from which we analyze and combine various learning objects. In case they have no idea which object or topic to investigate next, they get an overview of possible objects of interest (similar to points of interest on a street map). The objects can contain entities that represent:

- · Events: scientific conferences, seminars, classes
- Documents: publications, articles, reports, tutorials or posts
- Concepts: topics, categories, classifications
- Locations: both real-world and online (web pages, webinars)
- People: mentions, authors, reviewers or others

For example, Research 2.0 and by extension TEL is an area that is itself cross-disciplined. In the case of TEL researchers from multiple disciplines such as social scientists, educators, pedagogy experts, business and system engineers or computer scientists work together to create engaging environments using the latest technology. TEL is perfect to develop a use case. For example, we want to improve the discovery of relevant scientific research. The purpose is that students and researchers get instant insight and a detailed overview of latest topics and concepts related to their current interests and see which people and events could be of interest to them. Since we are at first unfamiliar with existing systems, implementations, the context of test reviewing and feedback, it is necessary to collect literature and relevant material in a personal library. While doing some of the early reading, we make notes and annotations about the documents we read. In the meantime we also post comments online and share documents with fragments of interest. We connect (by following their updates for example) with authors and other people in the community of TEL.

During resource exploration and online activities, we have read lots of information. This information has been collected and integrated in our environment. Around certain entities we select predefined views (or adapt our own) on the collected LOs. We could be interested specifically in Events with a seminar and tutorials, but not in journal articles or conference proceedings. When we have participated in an event or have written a positively received (following a discussion in the research commu-

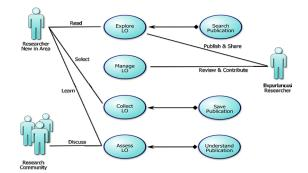


Figure 1. Cross Disciplinary Research Collaboration use-case

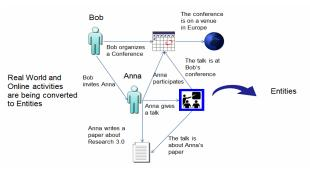


Figure 2. Extracting entites from real world activities

nity) review about a journal article, we can state that we have learned and assessed these LOs.

For example, Fig. 2 shows a typical conference scenario: Anna writes a paper about "Research 3.0" and is going to give a talk about her work at a conference Bob is organizing on a venue in Europe. These real world activities can be modeled as LOs using the model we propose. Even this basic example shows events, documents, locations, people and some concepts like the topic of the talk.

The extracted and integrated data leads to LOs as depicted in Fig. 3. The LOs are centered and grouped based on entities such as applications, course subjects, topics, events, people etc. A single learning object can contain links to an online tutorial, details about a seminar, links to fragments of related papers and tutors or people who are known to have contributed to the entities of this specific object. More specifically we define a learning goal or research target. In this case this is centered around the topic "student administration" and "grading systems". Based on this research target, learning objects are filtered and aligned with our registered activities (online comments, sharing, saved publications and previously assessed learning objects).

The environment where learning objects are grouped and mapped according to our research activities, achieved learning objects and defined research target improves cross disciplinary collaboration by making it very easy to discover who is responsible for each object It allows us to interact immediately and give feedback or comments on the complexity, structure or content of each learning object. If applied correctly, a community centered on certain topics ensures quality of encountered entities (such as people, locations, events, documents or other objects). The environment allows the extraction of entities and synthesizes learning objects to facilitate interaction between researchers from different disciplines and experience levels.

III. SEMANTIC INTERLINKING MODEL FOR RESEARCH DATA

State-of-the-art semantic technologies are very useful in cases where data integration is required, when the data should be reusable and is made available in a decentralized way or no single person has responsibility for the data in its entirety. Our model aligns and integrates information from the different resources using a process called triplification. This results in a graph based representation of the information and metadata. The data in the set is being described using community approved vocabularies. Relations between different vocabularies and ontologies are resolved and entities originating from different resources referring the same entity are detected and combined.

We combine related entities based on common links they share such as being related to and containing more information about an entity. The users manage the different types of reusable descriptions of views (like 'templates') that are being used. The users generate their own views and objects and can share or compare those with others. All such views of a researcher together make up a personalized environment. This will boost interaction and grouping of similar views and objects onto bigger packages. We also map all objects for users based on their "researcher profile", determined by personal preferences, produced content and interactions with the environment. Thus creating an object-centered view on and representation of the stored data, see Fig. 4.

A. Extraction and Triplification of Data

Our approach provides a solution for three types of data resources: Linked Data (structured data with links), structured data (databases with tables or spreadsheets) and unstructured data (such as peer-reviewed journal articles). We want to end up with all data linked. This means that the metadata is structured and all the data is semantically linked but some of the contents may still be unstructured. All data is accessible from the main endpoint with a query, typically SPARQL.

Linked Data is typically described according to "Resource Description Framework" (RDF), a general method for conceptual description or modeling of information that is implemented in web resources, using a variety of syntax formats. Some RDF formatted data is already available for research. For example Bio2RDF is a system to overcome the important issue that datasets needed for the applications might be unavailable as Linked Data. Bio2RDF is built from a triplifier, RDF storage technology and described in a well-defined ontology. With Bio2RDF, all documents from public bioinformatics databases are now made available to the scientific community in RDF format [10]. Expert search and profiling systems aggregate and analyze certain types of data depending on the kind of expertise hypotheses they use. Traditional approaches tend to retrieve their data from closed or limited data corpuses. Typical Linked Data approaches on the other hand allow querying the whole Web like a huge database, thus surpassing the limits of closed data sets, and closed online communities. This opens new possibilities for traditional expert search and profiling systems which usually only rely on data from their local and limited databases or on unstructured data gathered from the Web. For being a simple collection of linked triples [11], Linked Data also wants to deliver multipurpose data that can be

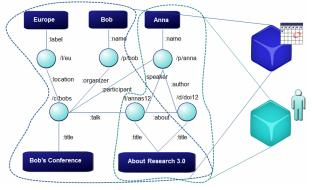


Figure 3. Converting entities to LOs

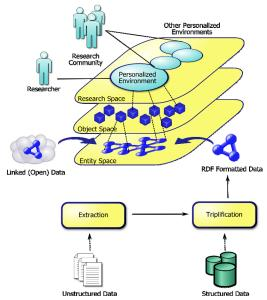


Figure 4. An overview of the Semantic Interlinking Model

used to find experts in many domains and with many different expertise hypotheses [12].

Much research information is unavailable as RDF but typically in relational databases as tables or spreadsheets. To make data available in RDF we use two types of processes: Pre-defined (static) annotations using the API of the resource provider to load the information from the data repository (1); A dynamic mapping between the ontology and the data repository, for example with a tool like D2RQ [13] in case of relational databases (2).

In our approach we do not focus on the structuring or entity recognition of unstructured data. Instead we make use of the current state-of-the art approaches and we assume that they are advanced enough to extract usable entities such as people, locations, topics and other types from the source data. Such a tool is OpenCalais [14] or the NERD framework that aggregates multiple tools and leverages the results as linked data [15]. The results from the third-party tool, the extracted information, are used to describe the unstructured information resource.

B. Describing Data using Relevant community approved Vocabularies

Data in RDF is typically described with the use of a domain specific vocabulary or ontology. Existing frequently used vocabularies have the advantage that they are

the same over many resources, making it convenient to make the data integration: SKOS (concept modeling), FOAF (social media), DCTERMS (context and metadata), MOAT (tags), SIOC (people and relations) and SWRC (research communities' ontology). These vocabularies are only sufficient to describe metadata itself and more common data. More complex or specialized data requires a more advanced and maybe dynamic ontology or subontology. Maintaining ontology or extracting sub-ontology requires special focus and for our research we will track evolutions in this area but we have no plans to carry out research in this area ourselves. Promising advances to describe research data are for example a comprehensive ontology for call for papers. That would be relevant and useful in Research 2.0 context for two main target groups: authors involved in collaborative writing of academic papers, and conference organizers or journal editors [16]. Designing ontologies requires extensive domain knowledge. Our environment supports the use of several ontologies and the identification of same entities among different vocabularies. This is covered during interlinking of entities and resources.

C. Interlinking of Entities and Resources

We define relations between items and their descriptions. The most important relation is similarity. In its most basic version entities which are linked to many of the same entities are considered similar. This is a simple and strict approach. More advanced version might take into account weights for certain type of links. These can be determined and tweaked based on input from user or by learning from feedback. Links found to be important gain a higher weight over time. Related entities are items which are linked to many similar entities. We also derive dependencies if the ontologies specify RDFS, OWL or SKOS based class hierarchies (e.g. generalization and specification) as dimension to be used for dedicated filters. We discover and keep track of known entities and allow the user to manage the links between vocabularies. This resolves the issue of properties that refer to the same concept but use a term from a different vocabulary.

To resolve synonyms we rely on the good definition of each vocabulary and a dictionary or thesaurus. We make use of semantic (e.g., hyponymy or meronymy) and/or lexical (e.g., synonyms) relationships within the available network (graph) of concepts to determine semantic proximity between the concepts and between literals. It might occur that for some concepts little or even no relationships at all are defined in the thesaurus or vocabulary. These are typically literal property values where the property itself has little meaning. In this case, finding a matching concept among the other datasets and entities can be very difficult. because no present additional context can be used for disambiguation. For this reason, we will first ignore such cases and assume that these are rare cases. In case we notice such cases frequently in a certain context we could use an approach like Debevere et al. where statistics are collected, in order to get a set of keywords that most frequently co-occur with another keyword [17]. These keywords will then be used as additional context information in order to find a matching concept among the other datasets and entities.

D. Quality Analysis of Individual Data Entities

Each of the integrated entities is evaluated based on primary and secondary characteristics. Primary characteristics such as social features (tags, ratings, authors...), creation date and content length can be extracted immediately from the metadata. Secondary characteristics such as reliability, factuality and topicality are analyzed using algorithms based on the actual content and additional information generated by the community around the main content.

If an entity is linked to several other entities with content, then the weights for each of the factors in the basic version can be calculated using a weighted average, configurable by the user for each type of node. Fig. 5 shows an example of such an entity can be for example a journal that consists of many journal articles with each their own quality characteristics. Of course the entity itself has direct influence on the score as it may also be subject to social discussion and its metadata is being taken into account.

Content differs highly in quality and could even be useless (like spam). Social features are an addition to the content itself, a wide array of metadata is available, such as explicit quality ratings from members of the community. Other important social features can be tags, likes, shares, feedback, ratings, reviews, citations, referrals, certifications... An important difference between usergenerated content and traditional content that is particularly significant for knowledge-based media (such as for example question/answering portals) is the variance in the quality of the content. A classification framework for quality estimation in social media based on such features was implemented using a comprehensive graph-based model of contributor relationships and combined with content- and usage-based features. It has been successfully applied to identify high quality items in a web-scale community [18].

We primarily focus on difficulty level, topicality and the reliability of the content as it is very important in the presentation of the final learning objects to the user. Every object should contain entities of the same difficulty level. When the users get more experience they gain access to more advanced objects that consist of more difficult entities. For every resource and type of entity the user can determine a difficulty level (for example tutorials, journal

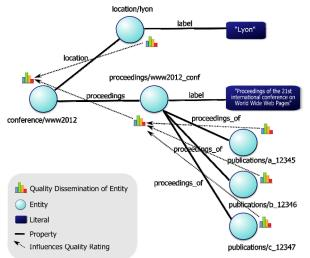


Figure 5. Quality of each entity depending on their linked entities

articles or online posts). The topicality of an object depends on the creation date, modification date and social activity (how discussed a resource belonging to an entity is). For example a news article could spark commotion and lead to weeks of opinions, forum activity etc. Users can select to only include or prefer 'hot topics' in their overview. Provenance (keeping track of the sources and history) is assured by presenting to the user all resources responsible for each entity and each piece of information. Furthermore references to different resources and repositories containing the original data of an entity are being kept alongside each entity. The level and amount of trustworthy resources for each entity determines its reliability. The value of a resource is also influenced by the number of valuable citations because important resources, for example publications, in a scientific community are characterized by a high degree centrality in its citation network [19]. The feedback on entities for each specific resource by the community will affect the trustworthiness of the resource itself. The user can select at any time resources and people he trusts as a filter on the presented learning objects. For example a filter can be applied when a researcher is only interested in learning objects from entities extracted of publications from its own university.

E. Viewing Data and Converting Entities to Learning Objects

The Semantic Web technology stack and LOD principles are powering a new approach that is being developed for the discovery of LOs. Preliminary evaluation of related systems has shown that the system is effective in terms of LO disclosure [20]. We implement a semantic engine to extract learning objects with SPARQL queries. The engine looks up and includes all related entities centered on a topic or a concept to construct each single object. The engine interprets user actions and updates the view on the new desired objects. The engine also converts entities stored in the basic layer to learning objects. Objects are represented in Fig. 6(a) as blocks in the research space relevant to the dimensions with graph and the result selection of objects.

Every researcher has a previous set of assessed learning objects. For every object or the entire cluster of objects it is possible to map other objects, selected according to the learning or research target in dimensions broadening (determined by similarity) or deepening (determined by required dependencies). Researchers can slice this space with filters on topicality and difficulty level for example. Each learning goal or research target is translated as a set of learning objects and the engine selects all the objects between this set and the already assessed objects, as shown in Fig. 6(b). If the resulting set is too big or to varied then the researcher, then possible objects of interest on the path to the target object gain preference. Researchers set their targets or learning goals by exploring all available objects while applying filters in suggested dimensions such as topicality, difficulty level, topic relevance etc. Fig. 7 shows an example of this concept: how Anna connects to a target object related to Bob, based on the use case presented in Fig. 2.

A map of (learning) objects allows the user to obtain an achievement level for each object as we successfully access or pass the entities contained in it, such as comple ting a tutorial, writing a positively reviewed summary or

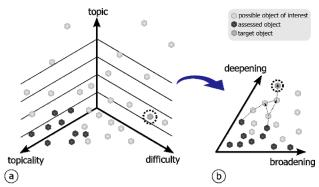


Figure 6. Research Space: Learning Object Exploration (a) and Learning Object Assessment (b)

pos = (deepness, broadness)

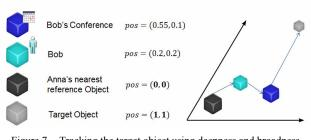


Figure 7. Tracking the target object using deepness and broadness dimensions: in the example single variable.

comment on document, attending a seminar or completing a test. It is also possible to gain a higher proficiency by reviewing and assessing the contributions of others. The filtering of learning objects takes into account our previous activities and achievements. The system identifies relations such as dependencies between the objects. This ensures that the objects presented are adapted, personalized and follows our learning curve for this specific research target our learning objective.

IV. SOCIALLY ENHANCED RESOURCE ALIGNMENT TO SUPPORT AND TRIGGER COLLABORATION

Objects, more specifically the research target (for example: understanding a disease in a clinical trial) and the infrastructure (email, documents, learning objects) support cross-disciplinary collaboration: they provide the motives and drive for collaboration to emerge, they allow participants to work across different types of boundaries, and they constitute the fundamental infrastructure of the activity [21]. We derive up-to-date researcher profiles out of the data explicitly provided by researchers such as content of their microblogs, articles, notes or other documents combined with implicit or initially unobservable information about the researcher such as search actions or activity logs. A user profile with implicit information such as feedback can dramatically improve the quality of personalized views on sets of data [22]. When users interact with a result set, they leave a "semantic fingerprint" they are interested in the content of this item to a certain degree. A single profile is useful because it can improve the view of entities out of all available resources in the integrated repository. This method of profiling also helps in the understanding of scientific relevance and importance of entities or learning objects to other researcher's specific needs. The extent of social network data is massive and individual researchers are only likely to be interested in specific parts of the overall knowledge on the basis of their area of specialization.

We build result sets (other researchers, communities, conference suggestions, paper recommendations) around common entities where researchers link to and may not be aware of. It is unlikely that researchers have always sufficient knowledge of other disciplines to be able to explicitly identify or detect the right learning objects they want to assess. An interactive approach helps researchers to find the right people behind each resource. For example, Fig. 8 shows researcher Anna and she has set a learning goal that requires assessing objects already assessed by researcher Bob. For Anna, Bob will be a reference during the assessment of the objects and is encouraged to interact with Bob. With the help of Bob, Anna can assess required objects much more efficiently. Bob gains more experience by helping Anna. This dynamic group forming around a single research goal or learning objective allows faster assessment of objects with some overlap where necessary but opens op opportunities for more complex research problem solving.

V. EVALUATION

We are applying a design based research methodology that involves several iterations containing extensive literature study, analysis of user questionnaires and qualitative system tests using consecutive rapid prototypes of implemented use cases. We choose this approach because it is a way to carry out formative research to test and refine the processes based on principles derived from prior research [23]. Formative research is conducted to help describe the target audience, understand the factors which influence their behavior, and determine the best ways to reach them. The development of our proof-ofconcept (POC) consists of several iterations. All iterations refine existing processes and introduce new processes to meet some of the key concepts and to test the environment. The first iteration focused on the integration of data from a single social media resource and extracting entities out of it. We linked the entities to LOD. This version provided an interface for researchers to discover people or conferences related to them based on the number of entities they shared. The second iteration focuses on the interlinking of entities from multiple heterogeneous resources such as social media, notes and digital libraries. The third iteration focuses on the mapping of entities to learning objects and mapping them according to the explained dimensions. Future iterations will implement features as depicted in the future work section of this paper.

As a POC we have successfully implemented an application for the researcher profiling use case: "Researcher Affinity Browser" [24]. The use case is about system suggestions of interesting people or of relevant scientific events to its users. This application exposes affinities, otherwise hidden proximities to or likings for specific elements or in this case learning or research objects. It shows researchers related connections based on common affinities such as hash tags, mentions or conferences. The attendance of researchers at conference is a good indica tor. In the past few years many researchers have started to blog and tweet about conferences. We focused on linking the content of a single information source to the LOD cloud: microblogs on Twitter (a.k.a. tweets). We chose

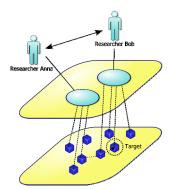


Figure 8. Research Object Alignment: the objects researchers want to assess can overlap with objects assessed by other researchers.

Twitter because of its accessible API and its users share relevant content. We focused on creating a reliable personalized view on existing social data using the process of extraction, annotation and interlinking. We identified and linked conferences to a secondary source and this turned out to be an important indicator of the reliability. We found that more different resources belonging to entities would imply more reliability of these entities.

The second iteration of our POC addresses the integration of information from various Web 2.0 tools and Social Media with different interfaces and APIs. In the first iteration we focused on the triplification and annotation steps of the semantic model presented. Section III explains the steps in detail. We are testing the concept of our environment that makes research data available through the interlinking of multiple resources. We implement the interlinking as a dynamic alignment to improve the reliability of the content presented. Test users noted this during the first iteration as an important criterion for improvement. We create an overview of all the entities extracted from the input data. As input data we continue to use Twitter as information stream for web resources and user posts. We allow the user to connect with its Mendeley [25] library of collected literature and crossreference authors of publications with people mentioned on or using Twitter. Mendeley is a tool to manage, discover and share research. We continue to track information about conferences using their hashtags. Now we also use the user provided tags on their notes with Evernote to link their notes with other available resources. Evernote is cross-platform tool to help users remember everything along their way. This includes web snippets, notes, bookmarks and OCR'ed pictures of handwritten notes. We have completely redesigned the architecture of the framework behind the Researcher Affinity Browser to allow updates of the entity space for each researcher within a few minutes rather than in a few hours (like in the previous iteration). The entities supported in the second iteration are Conferences, Authors, Documents (Articles, Web Pages) and Locations. As soon as the prototype web service and back-end is finished, we plan to do evaluation of the environment with simulations with pre-defined scenarios to test and tweak the desired environment behavior. Measure the expected outcome vs. the actual outcome to optimize the content shown in different views.

VI. RELATED WORK

The relevance to students and researchers of personal learning and research environments is not new. From a

user-point of view, tests with the AWESOME framework, an awareness Dashboard for Research Communities showed that the integrated environment performed better in covering necessary activities [26]. Their approach was mostly wireframe based and assumed a 'perfect' working backend. Important first steps towards the implementation of such an environment contain a mash-up infrastructure allowing for continuous innovation. Ullman et al. proposed building blocks and their implementation, recombining and repurposing existing technology, to leverage Research 2.0 practice, including a publication feed format for exchanging publication data [27]. This infrastructure is strongly based on the use of Linked Data. In several application fields and research areas, Linked Data is more and more being used as a fundamental component for the implementation of knowledge intensive applications and environments. Another example is the "3A recommender system" [28]. It targets computer-supported collaborative learning environments. The system models user interactions in a heterogeneous graph: "interactive model" and applies a personalized, contextual, and multi-relational ranking algorithm to rank Actors, Activity spaces, and Assets. An important difference between the 3A approach and ours is the way the data is being modeled, mapped and presented to the user. The 3A system does not model the entities and their relations semantically and thus the data model is mostly interaction based (for example tagging). They rely on patterns between user ratings and activities, but do not use data about items. They do not, for instance, know that "Mathematics" is a discipline and "Algebra" a topic within "Mathematics".

While the number of linked datasets has grown significantly over the last years, Researchers lack mature applications that enable them to explore and query these datasets. Linked data browsers such as SWSE [29] or Sig.ma [30] are currently too generic for most researchers (although they can be very helpful for developers). Organic.Edunet, a federation of learning repositories in the domain of organic agriculture, has been integrated using linked data and a redesign of the export mechanisms that uses an RDF store and several ontologies to browse and search resources [31]. The linked data approach represents an opportunity to evolve existing learning object repository technology towards the open exposure of metadata in a form that enables novel approaches to search and navigation that are not restricted to centralized metadata stores and that enable navigating across repositories without a need for integrating them beyond the provision of links to other linked data sources.

CS AKTive Space (CAS) is a Semantic Web application that seeks to provide the experience of an integrated information overview that allows a user to determine quickly who is doing what where in computer science research in the UK [32]. CAS has demonstrated that it is possible to explore an ontologically-mediated information space gathered from a wide set of heterogeneous sources. Other systems such as EURECOM EventMedia and the 'Confomaton' framework encourage collaboration when researchers are 'on the road' and looking for conferences to participate [33]. The framework aggregates in real-time social media shared by conference attendees and aligns it with event descriptions.

In above solutions researchers browse typically an environment with a to-the-point view of actual related research that supports solving partly the questions of the research hypothesis or the exploration of interesting information. Locations are typically presented on a geographical map. Unlike these solutions that rank and filters results according to selected features and personal settings. We generate a view where potentially relevant resources are showed. To verify relevancy the researcher is encouraged to interact with the environment and the people responsible for providing the information presented such as the authors of an article or the writers of a post.

VII. CONCLUSIONS AND FUTURE WORK

We presented the concept of a novel research environment that uses the previous path and profile of each researcher to connect researchers with new resources. We encourage interaction with other researchers. We derive data from social media, existing data repositories and LOD. We aggregate this data, extract entities out of it to generate learning objects as views on the aggregated data. We have shown that the enrichment of social media with linked data is a solid foundation for the next generation research environments: "Research 2.0". Exploring options for administrative and research data linkage has great value, particularly through reduction of costs through decreased administration expenses. It is now very feasible and desirable to implement a blended research and learning object repository because it is still a laborious task for researchers to construct an optimal search query for each of those services one by one. We expect by advanced refinement of the aligning of the different information sources, we will make a leap forward and be able to present to-the-point resources efficiently and effectively. The physical presence of the university building with books and libraries etc. is an aspect of the university infrastructure w which is already becoming invisible and more and more obsolete thanks to latest developments in ICT and current intelligent, interactive research and learning environments. These environments and interactions need time to develop further and require a long phase of idea generation preceding any focused research effort. Collaboration is by itself a complex system of people, scientific theory, and tools that must be intentionally managed. Our contribution is that we are demonstrating and implementing such an environment with current state-of-the art technologies combined with the contributions from a supportive community with enough incentive to remain interactive and contribute.

Future research will focus on three areas: how we can determine and verify content quality, the efficiency of the semantic engine and the evaluation of the environment. The environment needs enough incentives for the users to keep the system up-to-date and review all the content. Content reviews can be assured by boosting interactivity. It is thus important that users can manage their achievements and assessments with a highly trusted scoring, rating and qualification system. Users should be able to demonstrate their experience in certain domains and more experienced researchers should have more influence on the evaluation of other objects, especially their factuality and reliability. The semantic engine will be worked out in more detail to obtain a more sophisticated selection and presentation of new learning objects based on previous assessed objects and traversed paths. We want to implement a version of the engine that can actually realize the concept of mapping learning objects to personalized roadmap according to achieve goal or research objective.

ACKNOWLEDGMENT

The research activities that have been described in this paper were funded by Ghent University, the Social Learning Department at Graz University of Technology, the Interdisciplinary Institute for Broadband Technology (IBBT), the Institute for the Promotion of Innovation by Science and Technology in Flanders (IWT), the Fund for Scientific Research-Flanders (FWO-Flanders), and the European Union.

REFERENCES

- H. Mäkinen, "The Information Society / the Knowledge Society," Society, no. August, pp. 1–9, 2006.
- [2] E. Pentz, "CrossRef: The missing link," Serials: The Journal for the Serials Community, vol. 14, no. 2, pp. 194–198, 2001.
- [3] A. Hotho, R. Jäschke, C. Schmitz, and G. Stumme, "BibSonomy: A Social Bookmark and Publication Sharing System," in *Proceedings of the Conceptual Structures Tool Interoperability Workshop at the 14th International Conference on Conceptual Structures*, 2006, vol. 2012, no. 4/03/2012, pp. 87–102.
- [4] M. E. Falagas, E. I. Pitsouni, G. a Malietzis, and G. Pappas, "Comparison of PubMed, Scopus, Web of Science, and Google Scholar: strengths and weaknesses.," *FASEB journal: official publication of the Federation of American Societies for Experimental Biology*, vol. 22, no. 2, pp. 338–42, Feb. 2008.
- [5] S. S. Nash, "Learning Objects, Learning Object Repositories, and Learning Theory: Preliminary Best Practices for Online Courses Location of Learning Objects for Use in E-Learning," vol. 1, 2005.
- [6] D. D. Pennington, "Cross-Disciplinary Collaboration and Learning," *Ecology And Society*, vol. 13, no. 2, p. 8, 2008.
- [7] S. Auer, C. Bizer, G. Kobilarov, J. Lehmann, R. Cyganiak, and Z. Ives, "Dbpedia: A nucleus for a web of open data," in *The Semantic Web, 6th International Semantic Web Conference, 2nd Asian Semantic Web Conference*, 2007, vol. LNCS 4825, pp. 722–735.
- [8] M. Kennan and C. Wilson, "Institutional repositories: review and an information systems perspective," *Library management*, vol. 27, no. 4, pp. 236–248, 2006. <u>http://dx.doi.org/10.1108/0143512</u> 0610668179
- [9] B. a. Bechky, "Talking About Machines, Thick Description, and Knowledge Work," Organization Studies, vol. 27, no. 12, pp. 1757–1768, Dec. 2006. <u>http://dx.doi.org/10.1177/01708406060</u> 71894
- [10] F. Belleau, M.-A. Nolin, N. Tourigny, P. Rigault, and J. Morissette, "Bio2RDF: towards a mashup to build bioinformatics knowledge systems.," *Journal of Biomedical Informatics*, vol. 41, no. 5, pp. 706–716, 2008. <u>http://dx.doi.org/10.1016/j.jbi.2008.03</u>.004
- [11] P. Jain, P. Hitzler, P. Yeh, K. Verma, and A. Sheth, "Linked data is merely more data," in *Linked Data Meets Artificial Intelligence*, 2010, pp. 82–86.
- [12] M. Stankovic, U. Paris, C. Wagner, P. Laublet, and U. Parissorbonne, "Looking for Experts? What can Linked Data do for You?," in *Proceedings of Linked Data on the Web 2010*, 2010.
- [13] C. Bizer and A. Seaborne, "D2RQ-treating non-RDF databases as virtual RDF graphs," in *Proceedings of the 3rd International Semantic Web Conference*, 2004.
- [14] M. Butuc, "Semantically enriching content using opencalais," *EDITIA*, no. 9, pp. 77–80, 2009.
- [15] G. Rizzo and R. Troncy, "NERD meets NIF: Lifting NLP extraction results to the linked data cloud," in *LDOW*, 5th Workshop on Linked Data on the Web, April 16, 2012, Lyon, France, 2012.
- [16] V. Tomberg, D. Lamas, M. Laanpere, W. Reinhardt, and J. Jovanovic, "Towards a comprehensive call ontology for Research 2.0," in *Proceedings of the 11th International Conference on Knowledge Management and Knowledge Technologies i-KNOW '11*, 2011, p. Article No. 42.
- [17] P. Debevere, D. V. Deursen, D. Rijsselbergen, E. Mannens, M. Matton, R. Sutter, and R. Walle, "Enabling Semantic Search in a News Production Environment," in *Semantic Multimedia*, vol.

6725, T. Declerck, M. Granitzer, M. Grzegorzek, M. Romanelli, S. Rüger, and M. Sintek, Eds. Springer Berlin Heidelberg, 2011, pp. 32–47.

- [18] E. Agichtein, C. Castillo, D. Donato, A. Gionis, and G. Mishne, "Finding high-quality content in social media," in *Proceedings of the international conference on Web search and web data mining - WSDM '08*, 2008, pp. 183 – 194.
- [19] F. Mödritscher, B. Krumay, E. Kadlec, and W. Taferner, "On reconstructing and analyzing personal learning environments of scientific artifacts," in 2nd STELLAR Alpine Rendezvous, 2011.
- [20] B. Yoosooka and V. Wuwongse, "Linked Open Data for Learning Object Discovery: Adaptive e-Learning Systems," in 2011 Third International Conference on Intelligent Networking and Collaborative Systems, 2011, pp. 60–67. <u>http://dx.doi.org/</u> 10.1109/INCoS.2011.114
- [21] D. Nicolini, J. Mengis, and J. Swan, "Understanding the Role of Objects in Cross-Disciplinary Collaboration," *Organization Science*, vol. tba, no. 2002, pp. 1–18, 2011.
- [22] F. Hopfgartner and J. M. Jose, "Semantic user profiling techniques for personalised multimedia recommendation," *Multimedia Systems*, vol. 16, no. 4–5, pp. 255–274, 2010. <u>http://dx.doi.org/10.1007/s00530-010-0189-6</u>
- [23] A. Collins, D. Joseph, and K. Bielaczyc, "Design Research: Theoretical and Methodological Issues," *The Journal of the Learning Sciences*, vol. 13, no. 1, pp. 15–42, 2004. <u>http://dx.doi.org/10.1207/s15327809jls1301_2</u>
- [24] L. De Vocht, S. Softic, M. Ebner, and H. Mühlburger, "Semantically driven social data aggregation interfaces for Research 2.0," in *Proceedings of the 11th International Conference on Knowledge Management and Knowledge Technologies - i-KNOW* '11, 2011, pp. Article 43, 9 pages.
- [25] V. Henning and J. Reichelt, "Mendeley A Last.fm For Research?," 2008 IEEE Fourth International Conference on eScience, vol. 2, no. 2, pp. 327–328, 2008.
- [26] W. Reinhardt, C. Mletzko, H. Drachsler, and P. Sloep, "AWESOME: A widget-based dashboard for awareness-support in Research Networks," in *In Proceedings of The PLE Conference* 2011, 2011, no. 1, pp. 11–13.
- [27] T. D. Ullmann, F. Wild, P. Scott, E. Duval, G. Parra, W. Reinhardt, N. Heinze, P. Kraker, A. Fessl, S. Lindstaedt, T. Nagel, and D. Gillet, "A Science 2.0 Infrastructure for Technology-Enhanced Learning," in *Computer Science Education*, 2010, pp. 590–595.
- [28] S. E. Helou, C. Salzmann, and D. Gillet, "The 3A Personalized, Contextual and Relation-based Recommender System," *Journal of Universal Computer Science*, vol. 16, no. 16, pp. 2179–2195, 2010.
- [29] A. Hogan, A. Harth, J. Umbrich, S. Kinsella, A. Polleres, and S. Decker, "Searching and browsing Linked Data with SWSE: The Semantic Web Search Engine," *Web Semantics: Science, Services and Agents on the World Wide Web*, vol. 9, no. 4, pp. 365–401, Dec. 2011. http://dx.doi.org/10.1016/j.websem.2011.06.004
- [30] G. Tummarello, R. Cyganiak, M. Catasta, S. Danielczyk, R. Delbru, and S. Decker, "Sig.ma: Live views on the Web of Data," *Web Semantics: Science, Services and Agents on the World Wide Web*, vol. 8, no. 4, pp. 355–364, Nov. 2010. http://dx.doi.org/10.1016/j.websem.2010.08.003
- [31] M.-A. Sicilia, H. Ebner, S. Sánchez-Alonso, A. Abián, and E. García-Barriocanal, "Navigating learning resources through linked data: a preliminary report on the re-design of Organic.Edunet," in *1st International Workshop on eLearning Approaches for the Linked Data Age at the 8th Extended Semantic Web Conference*, 2011.
- [32] N. Shadbolt, N. Gibbins, H. Glaser, S. Harris, and M. C. Schraefel, "CS AKTive Space, or how we learned to stop worrying and love the semantic Web," *IEEE Intelligent Systems*, vol. 19, no. 3, pp. 41–47, May 2004. <u>http://dx.doi.org/10.1109/</u> <u>MIS.2004.8</u>
- [33] H. Khrouf, G. Atemezing, G. Rizzo, R. Troncy, and T. Steiner, "Aggregating Social Media for Enhancing Conference Experiences," in *International AAAI Conference on Weblogs and Social Media*, 2012, pp. 34–37.

AUTHORS

L. De Vocht, D. Vandeursen, E. Mannens and

R. Van de Walle are with the Department of Electronics and Information Systems – Multimedia Lab, Ghent Uni-versity, Ghent, Belgium (email: {laurens.devocht, davy.vandeursen, erik.mannens, rik.vandewalle}@ugent.be).

This work was supported by Ghent University, the Social Learning Department at Graz University of Technology, the Interdisciplinary Institute for Broadband Technology (IBBT), the Institute for the Promotion of Innovation by Science and Technology in Flanders (IWT), the Fund for Scientific Research-Flanders (FWO-Flanders), and the European Union. Manuscript received 17 October 2012. Published as resubmitted by the authors 7 November 2012.