Comparative Study of Traditional, Simulated and Real Online Remote Laboratory: Student's Perceptions in Technical Training of Electronics

https://doi.org/10.3991/ijoe.v17i05.21949

Amine Moulay Taj ([⊠]) Sultan Moulay Slimane University of Beni Mellal, Beni Mellal, Morocco Mytaj.amine@gmail.com

Ernesto Fabregas Universidad National de Education a Distancia, Madrid, Spain

Abdelmoula Abouhilal, Naima Taifi, Abdessamad Malaoui Sultan Moulay Slimane University of Beni Mellal, Morocco

Abstract—The developments in technology and communication networks have enabled the possibility of establishing virtual and remote labs, providing new opportunities for students on campus and at a distance overcoming some of the limitations of hands-on labs. The impact of innovations on students' performance can be analyzed statistically by looking at specific skills or indicators, respectively. This paper addresses the lack of empirical evidence supporting electronics education innovations in three practical teaching methods, namely, hands-on, simulation, and online remote real labs. The paper reports on the application of a methodology that takes into account the interaction between students and teachers at different levels of abstraction to evaluate a DC motor laboratory practice, on 150 students at the Polydisciplinary Faculty of Beni Mellal in Morocco. In this work the students' attitudes towards a specific practical method depend on its usefulness, usability, motivation and quality of understanding; these parameters were measured using a questionnaire that considers the relationship between the student, the teacher and the practical work environment. The data collected in each type of experiment environment were was tabulated and analyzed by statistical methods. The results validate the students' satisfaction towards the environments of practical works and identify some aspects that need to be improved in future works.

Keywords—Technical training, Engineering education, remote laboratories, simulation, hands-on laboratories, technology enhanced learning, practical work

1 Introduction

Practical exercises and experiments are fundamental in any technical discipline, whether in education or investigation. The simplest way to implement these activities is to go to experimental laboratories, which offer real pieces of equipment [1-4]. However, in recent years, the number of students enrolled in open access faculties has increased remarkably. Many of these experiments require special and expensive instruments or the number of equipment needed is not sufficient for all potential users because of their size and maintenance requirements [5].

The equipment necessary to carry out the practical works is physically installed and the students performing the experiments are invited to be physically present in the laboratory [6]. Simultaneously, communication and instrumentation technologies are evolving rapidly and dramatically, becoming available in most institutions. In such a scenario, virtual (simulation-based) or remote laboratories can play a crucial role in teaching specific areas of technical subjects such as electronics [7-10].

Indeed, simulated laboratories require only a personal computer (PC) and a software application. Thus, students can manipulate process and phenomenon parameters based on simplified models [11]. It is a method that should favor a better integration of the concepts taught, as it encourages the active participation of students in their learning process and should be conducive to the development of specific communication and interpersonal resource skills [12].

In [13], Rutten et al. develop an online PHET site (for Physics Education Technology). The most innovative aspect of PHET lies in the possibility of interacting directly with physical concepts and virtual devices, the main qualities of which are to encourage students to use them with a minimum of framing to explore physical phenomena [14,15].

On the other hand, remote laboratories try to reproduce as faithfully as possible the actions that the user performs in local laboratories. The same physical space can cope with much larger numbers of students, and greater flexibility can be offered to the students as to when they undertake their practical work. Various surveys on the design and implementation of remote laboratories have been reported since early 1990, and a useful review can be found in [16-19].

There are three particular circumstances when the provision of experimental work remotely can enable experimental work to be more readily offered to students [20]:

- 1. When the students are studying at a distance from the institution.
- 2. When the equipment required for the desired experimental work is considered prohibitively expensive.
- 3. When it is difficult to cope with large numbers of students given the available lab space.

Students have access to the experiments via an internet connection to the remote laboratories, based on a client-server architecture. They can come back repeatedly on concepts and practice learned by themselves, and these laboratories help improve the performance of the equipment available thus the access time [21,22].

In recent years, there have been several methods to approach electronic engineering, most of them focusing on motivating students to learn [23]. Various researchers have examined the suitability of remote and virtual laboratories for analog electronics and have recommended that remote laboratories should not be used in this field [24,25]. After a few years of technical evolution in remote sensing, this assertion has

been challenged by the researchers who established the suitability of remote analog electronics laboratories from a methodological point of view.

This study aims to determine the impact of the use of the three methods of practical education (hands-on laboratories, simulation tools, and real online remote laboratories) on the perception of students, in a practical work that the authors have developed for this purpose. The perception of students regarding the usefulness, usability, the motivational dynamics of students, and the quality of understanding, these parameters in each type of experiment environment were measured using a questionnaire that takes into account the Students-Teacher-Environment relationship. The paper reports on the application of a methodology that operates at different levels of abstraction to evaluate a DC motor laboratory practice, on 150 students at the Polydisciplinary Faculty of Beni Mellal in Morocco.

The body of this paper is laid out as follows: Section 2 explains the nature of the pilot experience in the three practical work environments. Section 3 reports the assessment and evaluation, which focuses on the methodology followed, and the discussion of the results obtained. At the end of this paper, a general conclusion is presented summarizing the strong and weak points of the three proposed techniques to carry out the practical work and some concluding remarks.

2 Description of Practical Work Environments

This section focuses on the three practical work approaches selected for comparative study in order to conclude the perceptions of students in each type of environment. A description of the technology adopted in each type of practical work environment, as well as the organization and the steps to follow for the accomplishment of the work, is described in the following subsections.

A DC motors laboratory practice was selected for our studies because it is an attractive piece of equipment in many industrial applications requiring variable speed and load characteristics due to its ease of control, see Figure 1. It is a mechanism generally used to teach basic control concepts [26,27].

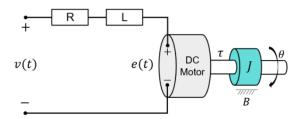


Fig. 1. Scheme of a controlled DC motor

2.1 Real online remote practical work

The advent of Internet technologies and new methods of sharing information has enabled the emergence of a variety of e-learning scenarios. The best known in the practical pillar of education is the creation of remote-controlled laboratories. In the remote laboratory, the same DC motor laboratory interaction between students and real devices takes place at a distance using an infrastructure based on a client-server architecture.

Information and guidelines for conducting the experiments using the experimental setup are provided to our students through our educational platform for distance learning FpVBm [28]. Usually, the experiment is done employing online applications, designed with a user interface to replace known laboratory experiences. Since data transmission is the central issue in remote experimentation, the architecture, the protocol, and the format play the three main roles in this communication.

The client-server architecture is defined on the central element, which provides all the information, data and services which are offered online. Figure 2 illustrates the architecture that the authors have adopted for the installation of the DC motor remote control in the laboratory.

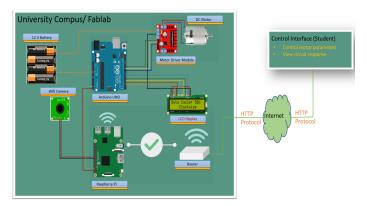


Fig. 2. The adapted architecture for the remote control of a DC motor

The purpose of the experience is to control two types of devices remotely:

- An engine has D.C current (Automating of DC engine)
- Command of an alternative power circuit with 220V

For this purpose, a Raspberry Pi running as a web server in the university's campus center and communicates locally with the Arduino microcontroller through the internet, which will allow a student using a computer/smartphone to access the command page deposited on the Raspberry Pi. Students can type the IP address "172.16.223.5" that the authors have predefined in the browser of a Wi-Fi device either in the same network dedicated to the exploitation of practical work or outside the university campus using another network.



Fig. 3. The real DC motor remote control system

Figure 3 shows the web page in HTML, which allows students to change and visualize the actual electrical states of the equipment. Through this web page, the student can command the DC motor and change the revolutions per second and the speed at which rotates. This last can command an alternative circuit remotely. Students can also program a PID controller for the acceleration of the engine speed by entering the values of Kp, Ki, and Kd [29,30].

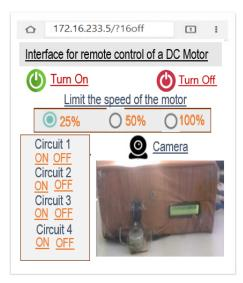


Fig. 4. The developed interface for the remote control of the DC motor

Students can supervise practical work via webcam and connect to a mini pc using VNC software (Virtual Network Connect).

2.2 Simulated practical work

The students perform the same practical work with a simulation tool. The Proteus ISIS software was chosen because it allows simulating the function of the Arduino and Raspberry. This software is mainly known to publish electric diagrams; besides, this last also makes it possible to simulate these diagrams, which makes it possible to detect certain errors as of the stage of design. The software is used mainly by electronic design engineers and technicians to create schematics and electronic prints for manufacturing printed circuit boards. Thanks to this software that can be used in the most graphical aspect to control the DC motor experience selected for practical work in this work. In this lab experiment, students are asked to reproduce the same manipulation as explained in the online remote lab, in order to control a DC motor using Arduino. The students follow the teacher's instructions to perform the required measurements.

The assembly diagram is composed of the following elements:

- Arduino
- An engine has D.C current
- · An integrated circuit of piloting of the engine
- Short props pushrods
- Measuring instruments and a map of relay

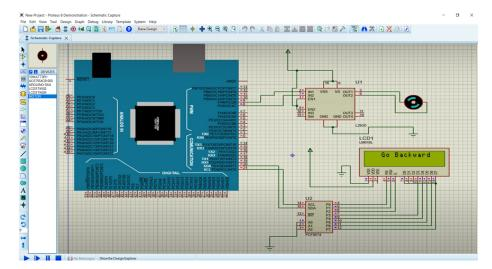


Fig. 5. The Dc motor control on the Proteus simulator

2.3 Hands-on practical work

In this part, the same students who performed the practical work by the first two methods carried out the same practical manipulations in a laboratory, which contains ten manipulations. A group of 150 students was divided into three sessions, 50 students in each session so that every five students were distributed to manipulate one

practical work. A handout with instructions, questions, and procedures for the practical work was distributed to the students beforehand. Each group had to set up the practical work according to the sheet given by the teacher. In the end, the group of students had to make a report by answering the questions related to the requested actions.

3 Assessment and Evaluation

Capturing student perceptions of their learning experiences on different dimensions is an important issue in the evaluation process of any kind of practical work. The impact of innovations on students' performance can be analyzed statistically either globally or locally by looking at specific skills or indicators. In this work, the authors adopt a methodology that takes into account the interaction between students, teachers, and the practical work environment at different levels of abstraction to evaluate a DC motor laboratory practice and measure the satisfaction of our students with the three practical work methods.

We have defined that the students' attitude towards a specific practical work method depends on its usefulness, usability, motivation, and quality of comprehension, these parameters have been measured utilizing a questionnaire that considers the relationship between the student, the teacher, and the practical work environment during each laboratory session.

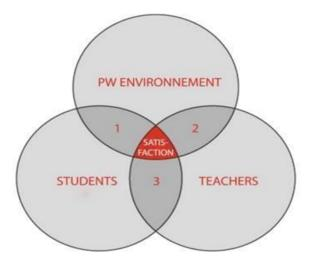


Fig. 6. Student-Teacher-PW environment relationship

The evaluation was carried out with 150 students enrolled in the physics degree program at the Polydisciplinary Faculty of Beni Mellal. Students were required to answer a questionnaire in the last of each laboratory session.

3.1 Methodology

The authors prepared questions for the survey based on key factors that were identified from the literature reviews in order to gather information on our students' perceptions when using each practice method [31-33].

The adopted questionnaire in this study consists of two parts:

- The first part focuses on the relationship between the three actors involved in the realization of the practical work, namely, students, teachers, and the working environment, in the three experiences as shown in Figure 6.
- The second part consists of measuring student satisfaction toward four indicators namely, usefulness, usability, student motivation, and quality of understanding in each experiment.

a) First part of the questionnaire

Students' and teachers' reactions and perceptions of their interaction toward each practical work environment are obtained by completing a questionnaire with closedended questions. Students were limited to answering **Yes** or **No** to the following questions presented in Table 1.

	Interaction Students-PW environment						
Q1	The practical work environment is good for your learning?						
Q2	Is this practical work environment collaborative?						
Q3	Does the practical work environment save you time?						
Q4	Does the practical work environment provide you with Good understanding?						
Q5	Do you have more time flexibility in this practical work environment?						
	Interaction Teacher-PW environment						
Q6	Does the practical work environment improve teaching transmission?						
Q7	Does the practical work environment ensure traceability?						
Q8	The practical work environment facilities the framing of the students?						
Q9	Is the practical work environment secure?						
Q10	Effective time utilization in the practical work environment?						
Interaction Teacher-Student							
Q11	Students more independent in this practical work environment?						
Q12	Stronger group work in this practical work environment?						
Q13	Do students make mistakes in this practical work environment?						
Q14	Are Students motivated in this practical work environment?						

Table 1. Questionnaire on the interaction of the different actors in the practical works.

b) Second part of the questionnaire

This part aims to measure the students' attitude towards each specific practical work method, which in this work depends on its usefulness, usability, motivation and

quality of understanding. These indicators are obtained by filling in a questionnaire with closed-ended questions. Responses are rated on a four-point Likert scale

The authors define these indicators as follow:

- Usefulness of these methods, which refers to the level at which someone thinks using the new technology, will improve its effectiveness.
- Usability refers to the effort that someone considers necessary to use the technology and do the job required.
- **Motivational dynamics** of the students originate in the first place with the value that it grants to practical activities. As well as his perception of his competence with accomplishments and his feeling of control over their progress.
- **Quality of understanding** refers to the retention of concepts physical, the profit of information, and the level of the experiment.

The evaluation of these indicators in the three methods of practical work was carried out in total among 150 students. They were divided into three groups, with 50 students in each group. The first group was in charge of the manipulation in the laboratory, while the second group of students used the simulation method and finally the last 50 students performed the practical work using the real laboratory online remotely. The authors adopt the same factor applied at the same university to validate a new online practical work strategy on power electronics for embedded systems in 2017, to measure each indicator presented in Table 2 [9].

A K factor is calculated using both equations (1) and (2), where S is the average of the student responses for each question and K is the percentage of S by the number of choices in each question. In our case N = 50 represents the number of students in each group, M = 4 is the number of answers for each question and the "R_j" is the response of student j for each question.

$$S = \frac{1}{N} + \sum_{j} R_{j} \tag{1}$$

$$K = \frac{s}{M} * 100\%$$
 (2)

Each indicator was assessed by three questions, therefore, students' responses to these questions gave an overall picture of this indicator in each type of practical work. The average of the three factors for each indicator is calculated according to equation 3 and the results for the four indicators are presented in Table 4.

$$\mathbf{A} = \frac{1}{n} * \sum_{i=1}^{n} K_i \tag{3}$$

Factors	Usefulness Questions	Response level	
К1 К2	Q1: Was the PW environment useful? Q2: Were you able to understand how to control the system in this PW environment?	1. 2. 3.	Yes, Totally Yes, Partially Not so much
К3	Q3: Were the capabilities of the laboratory adequate?	4.	Not at all
Factors	Usability Questions	Response level	
K4	Q4: Was the system in the PW environment easy to understand and use?	1.	Yes, Totally Yes, Partially Not so much Not at all
К5	Q5: Were you able to use fully the PW environment by following the instructions provided?	2. 3. 4.	
K6	Q6: The ideas and concepts incorporated in the laboratory was easy to follow?	4.	
Factors	Motivation Questions	Res	ponse level
K7	Q7: The value of the experience is interesting?	1.	Yes, Totally
K8	Q8: The perception of your skill is high?	2.	Yes, Partially
К9	Q9: Is your perseverance high?	3. 4.	Not so much Not at all
Factors	The quality of understanding Questions	Response level	
K10	Q10: Did the PW environment help you to learn the concept Faster?	1. 2.	Yes, Totally Yes, Partially
K11	Q11: Was the level of the experiments adequate?	3. 4.	Not so much Not at all
K12	Q12: Did you gain as much information as you would?		

Table 2. Questionnaire on students satisfaction with four indicators

4 **Result and Discussion**

This section deals with the results and analysis of the data collected from the case study presented in the methodology section, where a well-structured questionnaire is used because they generate the response frequencies to compare student opinions. The results of the questionnaire are presented in two parts:

- The first main part results of this study are summarized in Table 3, which refers to the students and tutors answered about their relationship in each environment of practical. These questions are presented in the first part of the adopted questionnaire in Table1, and the average of the actor's responses to each question are presented in Table 3.
- The second main part results of this study are summarized in Table 4. In this part, students answered 12 questions aimed at measuring indicators, namely, utility, usability, motivation, and quality of comprehension. These questions are presented in Table 2. and the average of student responses to each question are presented in Table 3, according to the statistical method presented in the methodology section using equations 1, 2, and 3.

Interaction	Question	Agree (Remote labs) %	Agree (Simulation)%	Agree (Hands-on)%
	1	80	75	95
	2	75	80	90
Students - Environment	3	95	80	75
	4	80	75	95
	5	90	70	60
	6	80	80	90
	7	85	80	90
Teacher - Environment	8	70	80	95
	9	100	100	75
	10	100	90	75
	11	60	70	90
Teacher - Student	12	50	60	80
reacher - Student	13	80	60	80
	14	80	60	80

Table 3. Results of the interaction of the different actors in the pratical works methods

Based on their responses, students believe that the three types of practical work environment presented in this study are generally valuable. The results presented in the first part of the questionnaire prove the flexibility of students in using information and communication technologies, mentioning that most of the students did not manipulate an experiment remotely before. The results indicate also that the student's interaction with the three practical work environments was high.

This assessment aimed to compare actors' attitudes with traditional, simulated, and real remote labs. The results of the first five questions in Table 3, which measures student perceptions of the three types of labs, showed that the majority of the students preferred the traditional laboratory to do technical experiments which also dominates in terms of collaboration.

Although the simulation and the remote-controlled lab have almost similar values, the authors can conclude that the students found that remote handling saves them time and gives them more flexibility. Results also suggest that remote labs are comparable in effectiveness to hands-on labs, at least in teaching basic applications.

Open-ended questions are a complement to closed questions that invite honest and personal comments from students. They are especially useful when the number of respondents is reduced [33]. The students were asked to provide the most common positive and negative aspects at the end of the questionnaire. The most common positive feedback from students on the hands-on experiment was their handling of equipment. On the other hand, students find that the time for reflection with the equipment is insufficient because of the number of students in the laboratory.

For the simulation, the most common positive comment was that the software environment allows them to establish the reality of the studied phenomenon or to measure electrical parameters. However, the students have a lack of contact with the real material. On remote manipulation, the most common positive comment was the connection to real experiments from any place at any time. However, Students suggested that the

live experiment should be available over an extended period to gain full benefit from the experience.

The perception of the five professors who followed the three experiments also guarantees that when carrying out the distance work that they save in terms of time and safety, however, the subject is complex when the authors add to this the warnings of the professor on the use of the equipment, the fear of working with high voltages. But a face-to-face work remains essential when it is the first time that the students are in a laboratory where not only must understand and assemble the circuits, but also understand and see how the equipment works with the change of each component in the practical work.

On the other hand, the results of the satisfaction questionnaire which refers to the second main part results of this study are summarized in Table 4, the authors presented the average satisfaction of the three factors K dedicated to measuring each indicator calculated with equation 3.

Parameters	Agree (Remote labs)%	Agree (Simulation)%	Agree (Hands-on)%
Usefulness	95,75	95,25	97,75
Usability	95,25	97,5	98,5
Motivation	97,5	85,25	90,15
Understanding	95,15	90,5	90,5

Table 4. Indicator satisfaction results

From the results cited in table 4, the authors can note that the hands-on usefulness is adequate to other methods. Furthermore, usability using a remote lab is best than others with a minor difference. The authors can also remark that hands motivational and quality of understanding are very close to the simulation and remote lab. But in a general way, it proofs that it can be adopted in the current educational system taking into account the critical points.

5 Conclusion

The introduction of computer simulations, virtual instruments, and remote laboratories as an addition to hands-on lab sessions are powerful solutions to increase the efficiency of the engineering and technology education process. In this work, we have adopted a method that takes into account the relationship between student teachers and the environments of practical work in order to compare the satisfaction of our students by measuring some indicators. This information is fundamental to progress towards the best methods of teaching electronics in open access universities. The results indicate that student satisfaction with the three practical work environments is high, demonstrating the flexibility of students in the use of information and communication technologies, noting that most students had never manipulated a remote experiment before. The usage of labs in electronic education is a key element, and it gains more importance in the distance education paradigm due to the difficulties involved.

In fact, each type of laboratory has advantages and disadvantages. One can distinguish the fact that students prefer to combine the types of laboratories: simulated, hands-on, and remote lab, but also combine approaches to use classical instrumentation, virtual instrumentation, and modern dedicated instrumentation. Remote laboratories have the advantages of access, programming, and repeatability. As these laboratories are accessible at any time, they allow students to repeat the laboratories leading to a better understanding of the phenomena studied.

The authors are treating as future work the development of more complex experiments in electronics that will allow to compare the results of the practical work obtained in class and at distance with a large number of students, we also seek to take advantage of the automatic assessment paradigm to collect indicators in a fast and effective way, thus reducing the effort required in this process.

6 Acknowledgement

We wish to acknowledge the member of the Research Team of Electronics, Instrumentation and Measurement and the staff of the Sultan Moulay Slimane University who helped in the implementation of this study. In the same way, the authors wish to thank the Computer Science and Automation Department of the National University of Distance Education, Madrid, Spain, for the help they have provided in carrying out this work.

7 References

- [1] C. Lampon and R. Costa-Castello,"Hands-on laboratory for classical nonlinear control systems: the dead-zone case"2016 IEEE conference on control Applications (CCA) Part of 2016 IEEE Multi- conference on systems and control. Buenos Aires, Argentina.September19-22,2016. <u>https://doi.org/10.1109/cca.2016.7587919</u>
- [2] C. Chooi chea, J. Tan Juat Huan, "Higher education 4.0: the possibilities and challenges", Journal of Social Sciences and Humanities, Vol. 5, No. 2, pp. 81-85, 2019.
- [3] L.D. Feisel. and AJ. Rosa."The Role of the Laboratory in Undergraduate Engineering Education". Journal of Engineering Education, pp. 121- 130,2005. <u>https://doi.org/10.1002/j.2168-9830.2005.tb00833.x</u>
- [4] D. Schugurensky. C. Wolhuter. "Teacher's Education and Global Citizenship Education," In book: Global Citizenship Education and Teacher Education, pp.1-19. 2020. <u>https://doi.org/10.4324/9781351129848-1</u>
- [5] M.K. Bayrakceken and A. Arisoy. An educational setup for nonlinear control systems: Enhancing the motivation and learning in a targeted curriculum by experimental practices [focus on education]. Control Systems, IEEE, 33(2):64–81, April 2013.<u>https://doi.org/10.1109/mcs.2012.2234971</u>
- [6] Brinson, James R. Learning outcome achievement in nontraditional (virtual and remote) versus traditional (hands-on) laboratories: A review of the empirical research, Computers & Education, Volume 87, pp- 218-237, ISSN 0360-1315, September 2015. <u>https://doi.org/10.1016/j.compedu.2015.07.003</u>

- [7] J. Garcia-Zubia, U.Hernandez-Jayo, M. Guenaga and I. Gustavsson "Empirical analysis of the use of the VISIR remote lab in teaching analog electronics," IEEE Trans. Educ., vol. 60, no. 2, May. 2017.<u>https://doi.org/10.1109/te.2016.2608790</u>
- [8] A. Moulay taj, A. Abouhilal, N. Taifi, J.Antari, A. Malaoui "Low-cost smart architecture for classroom response system using raspberry: raspcrs". International Journal of Engineering & Technology, 7 (4.32) (2018) 79-83: 2018.
- [9] Malaoui, A. & Kherallah, M., & Ghomri L & Raoufi, M., & Andrieu, G. Fredon, T & Barataud. D. "Implementation and validation of a new strategy of online practical works of power electronics for embedded systems". International Journal of Online and Biomedical Engineering., vol. 13, no. 4, pp. 29–44. (2017)<u>https://doi.org/10.1007/978-3-319-60834-1_16</u>
- [10] Sirimonpak Suwannakhun, Tanes Tanitteerapan. "Design and Development of Distance Laboratory Package for Teaching Basic Electronics via Cloud Computing", International Journal of Online and Biomedical Engineering, Vol 13, No 08, pp. 18-30. 2017. <u>https://doi.org/10.3991/ijoe.v13i08.6985</u>
- [11] P. Chaudhary and S. Mahendra "Feedback control and simulation of DC-DC Cuk converter for solar photovoltaic array": Electrical, Computer and Electronics Engineering (UPCON), 2016. <u>https://doi.org/10.1109/upcon.2016.7894721</u>
- [12] N. Rutten, W. R. van Joolingen, J. T. van der Veen, "The learning effects of computer simulations in science education," Computers and Education, vol. 58, pp. 136–153, 2011.<u>http://phet.colorado.eu/ https://doi.org/10.1016/j.compedu.2011.07.017</u>
- [13] I. Gustavsson, J. Zackrisson, K. Nilsson, J. Garcia-Zubia, L. Håkansson, I. Claesson, T. Lagö, "A Flexible Electronics Laboratory with Local and Remote Workbenches in a Grid," International Journal of Online and Biomedical Engineering, vol. 4(2), pp. 12-16,2008.
- [14] R. Costa-Castello, N. Carrero, S. Dormido, and E. Fossas, "Teaching, analyzing, designing and interactively simulating sliding mode control," IEEE Access, vol. 6, pp. 16783– 16794, 2018. <u>https://doi.org/10.1109/access.2018.2815043</u>
- [15] M. khayyat, O. Aboulola, N. Aljojo et al." The simulation and prototyping of a densitybased smart traffic control system for learning". International Journal of Online and Biomedical Engineering. Vol 16, No 12.2020. <u>https://doi.org/10.3991/ijoe.v16i12.16849</u>
- [16] E. Fabregas, G. Farias, S. Dormido-Canto, S Dormido, and F. Esquembre, "Developing a remote laboratory for engineering education," Computers and. Education., vol. 57, no. 2, pp. 1686–1697, 2011.<u>https://doi.org/10.1016/j.compedu.2011.02.015</u>
- [17] K. Narasimhamurthy, K. Thanmayi, T. Bhuvana, H. Chaitra, k. Spurthy, T. Kashyap. "Analysis of Filter Circuits in Remote Lab" Cyber-physical Systems and Digital Twins, pp.612-622, January 2020. <u>https://doi.org/10.1007/978-3-030-23162-0_55</u>
- [18] L. Pellegrino, C. Sandroni, E. Bionda, D. Pala, D. Lagos, N. Hatziargyriou. Akroud, N "Remote Laboratory Testing Demonstration" in Energies 13(9):2283 May 2020. <u>https://doi.org/10.3390/en13092283</u>
- [19] Z. Amélie Chevalier, et al, "A Three-Year Feedback Study of a remote Laboratory Used in control Engineering Studies". IEEE Transactions on Education. Volume: PP, Issue: 99. 2016
- [20] R. Heradio, L. De La Torre, D. Galan, F. J. Cabrerizo, E. Herrera-Viedma, and S. Dormido, "Virtual and remote labs in education: A bibliometric analysis," Computers and. Education., vol. 98, pp. 14–38, 2016.<u>https://doi.org/10.1016/j.compedu. 2016.03.010</u>
- [21] Ning Wang; Xuemin Chen. "A Novel Wiki-Based Remote Laboratory Platform for Engineering Education" IEEE Transactions on Learning Technologies. Volume: PP, Issue: 99 .2016.

- [22] F. Amiel, D. Abboud, and M. Trocan, "A Project Oriented Learning Experience for Teaching Electronics Fundamentals," IEEE Commun. Mag., pp. 98–100, Dec. 2014 <u>https://doi.org/10.1109/mcom.2014.6979959</u>
- [23] H. Shen et al., "Conducting laboratory experiments over the Internet,". IEEE Transactions on Education, vol. 42, no. 3, pp. 180–185, Aug. 1999.
- [24] M. A. Marques et al., "How remote labs impact on course outcomes: Various practices using VISIR,". IEEE Transactions on Education, vol. 57, no. 3, pp. 151–159, Aug. 2014. <u>https://doi.org/10.1109/te.2013.2284156</u>
- [25] I. Ugarte, V. Fernández and P. Sánchez, "Motivation of students in the learning of digital electronics through the double integration: Remote/presential work and theoretical/laboratory classes," presented at the Technologies Applied to Electronics Teaching (TAEE), Vigo, Spain, 2012 https://doi.org/10.1109/taee.2012.6235408
- [26] H.Jaya, S. Haryoko, L. Taris, P. Ida, "Use of remote lab for online real time practicum at vocational school in indonesia". International Journal of Online and Biomedical Engineering. Vol 16, No 05.2020 <u>https://doi.org/10.3991/ijoe.v16i05.13201</u>
- [27] L. Marin, H.Vargas, R. Heradio, L. De la Torre, J.Manuel Diaz Martinez, S. Dormido, "Evidence-Based Control Engineering Education: Evaluating the LCSD Simulation Tool", IEEE Access 8: 170183-170194. September 2020, <u>https://doi.org/10.1109/access.2020.</u> <u>3023910</u>
- [28] http://fpvbm-usms.fpbm.ma/
- [29] R. Silva-Ortigoza, V. M. Hernandez-Guzman, M. Antonio-Cruz, and D. Munoz-Carrillo, "DC/DC buck power converter as a smooth starter for a DC motor based on a hierarchical control", IEEE Trans. Power Electron., vol. 30, no. 2, pp. 1076–1084, Feb. 2015. <u>https://doi.org/10.1109/tpel.2014.2311821</u>
- [30] Zhongcheng Lei, Wenshan Hu, Hong Zhou, et al., "A DC Motor Position Control System in a 3D Real-Time Virtual Laboratory Environment Based on NCSLab 3D", International Journal of Online and Biomedical Engineering, Vol 11, No 3 (2015). <u>https://doi.org/10. 3991/ijoe.v11i3.4556</u>
- [31] S. Dormido, H. Vargas, et.al, "Developing and Implementing Virtual and Remote labs for Control Education: The UNED pilot experience", Proceeding of the 17th world congress The international Federation of Automatic Control Seoul, Korea, July 6- 11, 2008. <u>https://doi.org/10.3182/20080706-5-kr-1001.01378</u>
- [32] B. Kollöffel and T. De Jong, "Conceptual understanding of electrical circuits in secondary vocational engineering education: Combining traditional instruction with inquiry learning in a virtual lab," J. Eng. Educ., vol. 102, no. 3, pp. 375–393, 2013.<u>https://doi.org/10. 1002/jee.20022</u>
- [33] L. Cohen, L. Manion, and K. Morrison, Research Methods in Education; 8th Edition. Routledge, 2017.

8 Authors

Amine Moulay Taj received the M.Sc. degree in Computer Science from the Sultan Moulay Slimane University of Beni Mellal, Morroco, in 2016. He is currently pursuing a Ph.D. degree with the Research Team in Electronics, Instrumentation, and Measurements at the Polydisciplinaire University of Beni Mellal. He is also a visiting researcher at UNED Madrid. His interests include integrating information and com-

munication technologies to improve the quality of practical teaching, control engineering, virtual and remote laboratories. Email: <u>Mytaj.amine@gmail.com</u>

Ernesto Fabregas received the B.S. degree in automation control and the M.S. degree in digital systems from the Polytechnic University Jose Antonio Echeverría (CUJAE), Havana, Cuba, in 2004 and 2008, respectively, and the Ph.D. degree in computer science from the Universidad Nacional de Educación a Distancia (UNED), Madrid, Spain, in 2013. Since 2015, he has been a Postdoctoral Fellow of UNED. His current research interests include the simulation and control of multi-agent systems, machine learning, mobile robot control, remote laboratories, and engineering education. Email: (<u>efabregas@dia.uned.es</u>)

Abdelmoula Abouhilal is a Ph.D. student with the research team in Electronic, instrumentation and measurement in the Polydisciplinary faculty of Beni Mellal. His research interests include remote laboratories, instrumentation and embedded systems. Email: (a.abouhilal@usms.ma)

Naima Taifi is an Associate Professor in the physics department of the polydisciplinary faculty of Sultan Moulay Slimane University, Béni Mellal, Morocco. Email: (taifinaima@yahoo.fr)

Abdessamad Malaoui is an Associate Professor in the physics department of the Polydisciplinary faculty of Sultan Moulay Slimane University, Béni Mellal, Morocco. His research interests are in electronics, Industrial computers, $\mu P \& \mu C$, renewable energy, PV system performance monitoring. Email: (a.malaoui@usms.ma)

Article submitted 2021-02-10. Resubmitted 2021-03-08. Final acceptance 2021-03-09. Final version published as submitted by the authors.